

Features VS Benefits

- * The xLED-LUM-4550 LumiLEDs Pin Fin LED Heat Sinks are specifically designed for luminaires using the LumiLEDs LED engines.
- * Mechanical compatibility with direct mounting of the LED engines to the LED cooler and thermal performance matching the lumen packages.
- * For spotlight and downlight designs from 400 to 1,500 lumen.
- * Thermal resistance range Rth 5.55°C/W.
- * Modular design with mounting holes foreseen for direct mounting of LumiLEDs COB series.
- * Diameter 45mm standard height 50mm, Other heights on request.
- * Forged from highly conductive aluminum.
- Zhaga LED engine and radiator assembly is a unified future international standardization * Below you find an overview of LumiLEDs COB's and LED modules which standard fit on the Pin Fin LED Heat Sinks.
- * In this way mechanical after work and related costs can be avoided, and lighting designers
- can standardize their designs on a limited number of LED Pin Fin LED Heat Sink.



LumiLEDs LED Modules directly Mounting Options LumiLEDs COB series.

LUXEON CoB 1202s: L2C5-xxxx1202E0600; LUXEON CoB 1202HD: L2C5-xxxx1202EH600; Direct mounting with machine screws M3x6.5mm

LumiLEDs COB series.

- LUXEON CoB 1203: L2C5-xxxx1203E0900;
- With the Zhaga Book 3 holders for the green indicator marks.
- Direct mounting with machine screws M3x6.5mm.

LuXEon CX Plus CoB series

With the Zhaga Book 11 holders for the red indicator marks. BJB Holder:47.319.6104.50; With the LEDiL products: Ronda series: FN15xxx-xx;

Tel:+86-769-39023131 Fax:+86-(020)28819702 ext:22122 Email:sales@mingfatech.com Http://www.heatsinkled.com Http://www.mingfatech.com





1	Height (mm)
2	Anodising Color
	B-Black
	C-Clear
	Z-Custom

Ex.order code - 12

Notes:

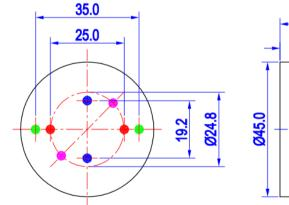
- Mentioned models are an extraction of full product range.
- For specific mechanical adaptations please contact MingfaTech.
- means option 1 and 2 combined Mir

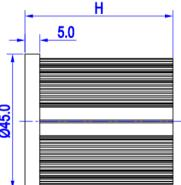
Mounting Options - see graphics for

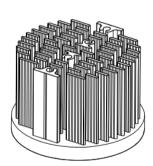
details Combinations available

MingfaTech reserves the right to change products or specifications without prior notice.

MOUNTING OPTION	Module type	Holder NO.	LEDiL products		THREAD	THREAD	THREAD HOLE
			Ronda series	Olivia series	INKEAD	DEPTH	DISTANCE
1	LUXEON 1202s; LUXEON 1202HD;	/	EN145000 ppr		M3	6.5mm	19.2mm/ 2-@180°
	LUXEON CoB M02; LUXEON CoB M03;	BJB Holder 47.319.6104.50		, МЗ		6.5mm	25.0mm/ 2-@180°
2 LUXEON 1202s; LUXEON 1202HD;	LUXEON 1202s;	BJB Holder 47.319.6180.50			M3		
	TE Holder 2213118-2	FN15xxx-xx;	/				
3	LUXEON 1202; LUXEON 1203;	/			М3	6.5mm	24.8mm/ 2-@180°
4		TE Holder 2213382-1			МЗ	6.5mm	35.0mm/ 2-@180° (Zhaga Book 3)







Tel:+86-769-39023131 Fax:+86-(020)28819702 ext:22122 Email:sales@mingfatech.com Http://www.heatsinkled.com Http://www.mingfatech.com





xLED-LUM-4550 Pin Fin Heat Sink Ø45mm for LumiLEDs

The product deta table

xLED	Model No.	xLED-LUM-4550
R. S. S. S. S.	Heatsink Size	Ф45хН50mm
	Heatsink Material	AL1070
1111	Finish	Black Anodized
	Weight (g)	63.5
	Dissipated power (Ths-amb,50°C)	9.0 (W)
	Cooling surface area (mm ²)	37985
	Thermal Resistance (Rhs-amb)	5.55 (°C/W)

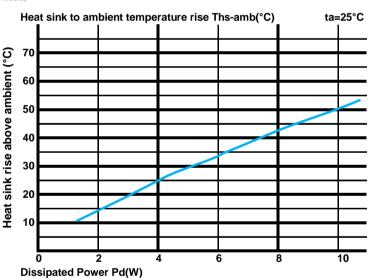
The thermal data table

* Please be aware the dissipated power Pd is not the same as the electrical power Pe of a LED module.

*To calculate the dissipated power please use the following formula: $Pd = Pe \times (I - \eta L)$.

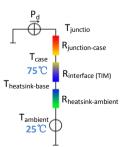
Pd - Dissipated power ; Pe - Electrical power ; ηL = Light effciency of the LED module;

Pd = Pe x (1-ηL)		Heat sink to ambient thermal resistance Rhs-amb (°C/W)	Heat sink to ambient temperature rise Ths-amb (°C)	
		xLED-LUM-4550		
(M)	2.0	7.00	14.0	
er Pd(4.0	6.25	25.0	
d Pow	6.0	5.67	34.0	
Dissipated Power Pd(W)	8.0	5.38	43.0	
Dis	10.0	5.00	50.0	



*The aluminum substrate side of the package outer shell is thermally connected to the heat sink via TIM (Thermal interface material). MingFa recommends the use of a high thermal conductive interface between the LED module and the LED cooler.

Either thermal grease, A thermal pad or a phase change thermal pad thickness 0.1-0.15mm is recommended.



*Thermal resistance is a heat property and a measurement of a temperature difference by which an object or material resists a heat flow. Geometric shapes are different, the thermal resistance is different. Formula: $\theta = (Ths - Ta)/Pd$

 $\theta\,$ - Thermal Resistance [°C/W] ; $\,$ Ths - Heatsink temperature ; $\,$ Ta - Ambient temperature ;

*The thermal resistance between the junction section of the light-emitting diode and the aluminum substrate side of the package outer shell is $R_{junction-case}$, the thermal resistance of the TIM outside the package is $R_{nterface}$ (TIM) [°C/W], the thermal resistance with the heat sink is $R_{heatsink,ambient}$ [°C/W], and the ambient temperature is $T_{ambient}$ [°C].

*Thermal resistances outside the package $R_{interface (TIM)}$ and $R_{heatsink-ambient}$ can be integrated into the thermal resistance $R_{case-ambient}$ at this point. Thus, the following formula is also used: $T_{junction}=(R_{junction-case}+R_{case-ambient})$ Pd+ $T_{ambient}$

Tel:+86-769-39023131 Fax:+86-(020)28819702 ext:22122 Email:sales@mingfatech.com Http://www.heatsinkled.com Http://www.mingfatech.com

