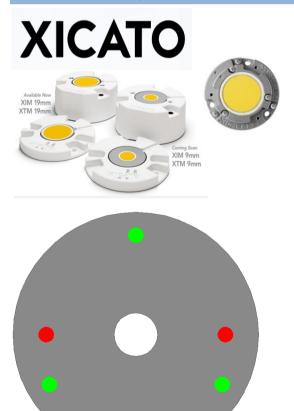


Features VS Benefits

- * The xLED-XIT-4550 Xicato Pin Fin LED Heat Sinks are specifically designed for luminaires using the Xicato LED engines.
- * Mechanical compatibility with direct mounting of the LED engines to the LED cooler and
- thermal performance matching the lumen packages.
- * For spotlight and downlight designs from 400 to 1,500 lumen.
- * Thermal resistance range Rth 5.55°C/W.
- * Modular design with mounting holes foreseen for direct mounting of Xicato XSA/ XIM/ XTM modules.
- * Diameter 45.0mm standard height 50.0mm,Other heights on request.
- * Forged from highly conductive aluminum.
- Zhaga LED engine and radiator assembly is a unified future international standardization
- * Below you find an overview of Seoul COB's and LED modules which standard fit on the Pin Fin LED Heat Sinks.
- * In this way mechanical after work and related costs can be avoided, and lighting designers
- can standardize their designs on a limited number of LED Pin Fin LED Heat Sink.



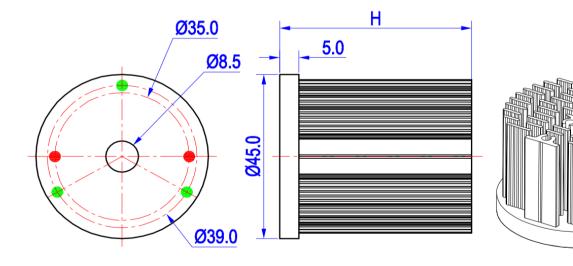
Xicato XSM LED modu	ectly Mounting Options	
XSM8027-xxxx ;	XSM9530-xxxx ;	
XSM8030-xxxx ;	XSM9540-xxxx ;	
XSM8040-xxxx ;	XSMV830-xxxx ;	
XSM9527-xxxx ;		
Direct mounting with 3 sc	rewsM3 x 12mm;	
Green indicator marks.		
Xicato XIM LED module	es name :	
XIM198027-xxx ;	XIM198040-xxx ;	XIM09-V9xxxxxx ;
XIM198030-xxx ;	XIM19V830-xxx ;	
XIM198035-xxx ;	XIM0980 xxxxxx ;	
Direct mounting with 3 sc	rews M3 x 20mm;	
Green indicator marks.		
Xicato XTM LED modu	les:	
XTM19-8027-xxx ;	XTM19-8040-xxx ;	XTM0995 xxxxxx;
XTM19-8030-xxx ;	XTM19-V830-xxx ;	
XTM19-8035-xxx ;	XTM09-V9xxxxxx ;	
Direct mounting with 3 sc	rews M3 x 10mm;	
Green indicator marks.		
	mounting holes with 2 scre	wsM3x8mm;
Red indicator marks.		

Tel:+86-769-39023131 Fax:+86-(020)28819702 ext:22122 Email:sales@mingfatech.com Http://www.heatsinkled.com Http://www.mingfatech.com





MOUNTING OPTION	PART NUMBER	THREAD	THREAD DEPTH	THREAD HOLE DISTANCE
Ν	xLED-XIT-4550-M3-#-N	М3	6.5mm	39.0mm/ 3-@120°
1	xLED-XIT-4550-M3-#-1	М3	6.5mm	35.0mm/ 2-@180° (Zhaga Book 3)
2	xLED-XIT-4550-M3-#-2	М3	Φ8.5mm	Through-Hole



Tel:+86-769-39023131 Fax:+86-(020)28819702 ext:22122 Email:sales@mingfatech.com Http://www.heatsinkled.com Http://www.mingfatech.com





xLED-XIT-4550 Pin Fin LED Heat Sink Ø45mm for Xicato

The product deta table

xLED	Model No.	xLED-XIT-4550
	Heatsink Size	Ф45хН50mm
	Heatsink Material	AL1070
	Finish	Black Anodized
	Weight (g)	63.5
	Dissipated power (Ths-amb,50℃)	9.0 (W)
	Cooling surface area (mm²)	37985
	Thermal Resistance (Rhs-amb)	5.55 (°C/W)

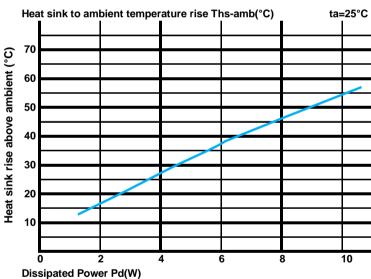
The thermal data table

* Please be aware the dissipated power Pd is not the same as the electrical power Pe of a LED module.

*To calculate the dissipated power please use the following formula: $Pd = Pe \times (I - \eta L)$.

Pd - Dissipated power ; Pe - Electrical power ; $\eta L =$ Light effciency of the LED module;

Pd = Pe x (1-ηL)		Heat sink to ambient thermal resistance	Heat sink to ambient temperature rise
		Rhs-amb (°C/W) Ths-amb (°C) xLED-XIT-4550	
Dissipated Power Pd(W	2.0	8.00	16.0
	4.0	6.50	26.0
	6.0	6.17	37.0
	8.0	5.75	46.0
	10.0	5.40	54.0



*The aluminum substrate side of the package outer shell is thermally connected to the heat sink via TIM (Thermal interface material). MingFa recommends the use of a high thermal conductive interface between the LED module and the LED cooler. Either thermal grease, A thermal pad or a phase change thermal pad thickness 0.1-0.15mm is recommended.

> *Thermal resistance is a heat property and a measurement of a temperature difference by which an object or material resists a heat flow. Geometric shapes are different, the thermal resistance is different. Formula: $\theta = (Ths - Ta)/Pd$

 θ - Thermal Resistance [°C/W] ; Ths - Heatsink temperature ; Ta - Ambient temperature ;

*The thermal resistance between the junction section of the light-emitting diode and the aluminum substrate side of the package outer shell is $R_{\text{junction-case}}$, the thermal resistance of the TIM outside the package is $R_{\text{interface (TIM)}}$ [°C/W], the thermal resistance with the heat sink is $R_{\text{nestsrik-ambert}}$ [°C/W], and the ambient temperature is T_{ambert} [°C].

*Thermal resistances outside the package $R_{interface (TIM)}$ and $R_{heatsink-ambient}$ can be integrated into the thermal resistance $R_{case-ambient}$ at this point. Thus, the following formula is also used:

 $T_{junction} = (R_{junction-case} + R_{case-ambient}) \cdot Pd + T_{ambient}$

Tel:+86-769-39023131 Fax:+86-(020)28819702 ext:22122 Email:sales@mingfatech.com Http://www.heatsinkled.com Http://www.mingfatech.com

Tjunctio

T_{case}

75℃

Theatsink-base

Tambien

25°C

Riunction-case

Rinterface (TIM)

R_{heatsink-ambient}

